## 30W DUAL-PORT WALL CHARGER

1 Plug the 30W Dual-Port Charger into a wall outlet.

LED light indicates when device is in use.



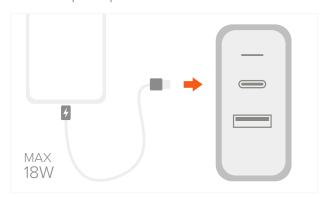
2 The 30W Charger support charging 2 devices simultaneously.

Total output up to 30W.

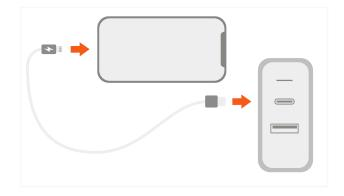


3 Connect Type-C tablets or smartphones to the USB-C PD port.

Max output up to 18W.

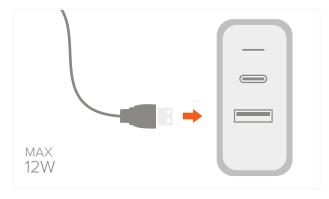


4 Or fast-charge compatible devices using Apple MFi-Certified Type-C to Lightning charging cable. Apple charging cable not included.



5 Use the USB-A port to charge another smartphone or USB device.

Max output up to 12W.



6 Unplug the 30W Dual-Port Charger from outlet when not in use.

